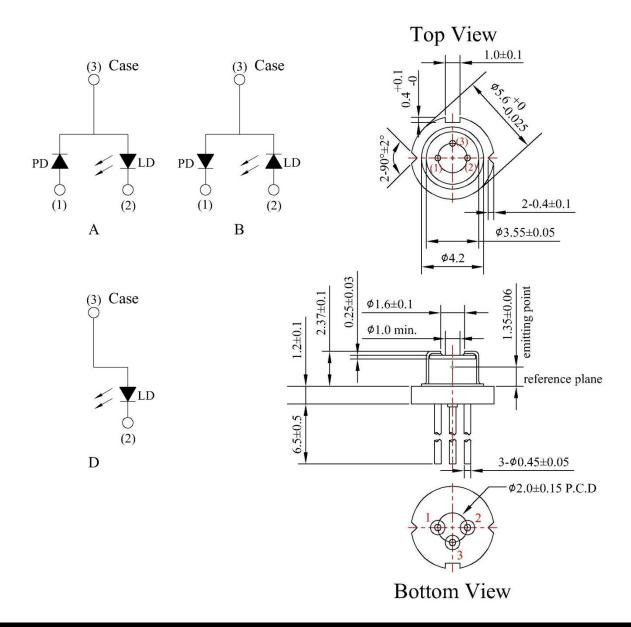
Features

- 1. High power operation
- 2. Standard optical power output: 150mW (CW)
- 3. TO-56 (ϕ 5.6mm) packaged, with Pb-free window cap.

Applications

- 1. Laser module
- 2. Industrial use
- 3. Medical application

External dimensions(Unit:mm)





Ver.C

UNION OPTRONICS CORP.

No.156, Gaoshih Rd., Yangmei Township, Taoyuan County 326, Taiwan (R.O.C.)

TEL: 886-3-485-2687 FAX: 886-3-475-4378

E-mail: sales@uocnet.com Website:http://www.uocnet.com

■ Absolute Maximum Ratings(Tc=25°C)

Parameter	Symbol	Rating	Unit
Optical Output	Po	150	mW
Reverse Voltage	Vr	2	V
Operating Temperature (Case)	Тор	-10∼+50	$^{\circ}$
Storage Temperature	Tstg	-40∼+85	$^{\circ}\!\mathbb{C}$

■ Electrical and Optical Characteristics(Tc=25°C)

Parameter		Symbol	Condition	Min.	Тур.	Max.	Unit
Threshold Current		Ith	Po=150mW	-	100	115	mA
Operating Current		Iop	Po=150mW	-	250	300	mA
Operating Voltage		Vop	Po=150mW	-	2.3	2.5	Volts
Slope Efficiency		η	Po=75-225mW	0.7	1.0	-	mW/mA
Monitor Current		Im	Po=150mW	0.1	0.4	1.0	mA
Beam Divergence	Parallel	$\theta_{{}^{\prime\prime}}$	Po=150mW	5	11	17	deg.
(FWHM)	Perpendicular	$ heta$ $_{\perp}$	Po=150mW	24	28	32	deg.
Lasing Wavelength		λ	Po=150mW	655	660	665	nm

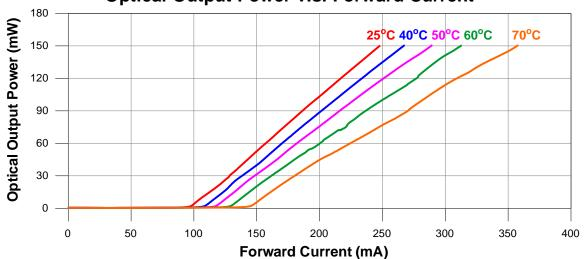
 $[\]bigcirc$ θ_{\parallel} and θ_{\perp} are defined as the angle within which the intensity is 50% of the peak value.

Quality Notice

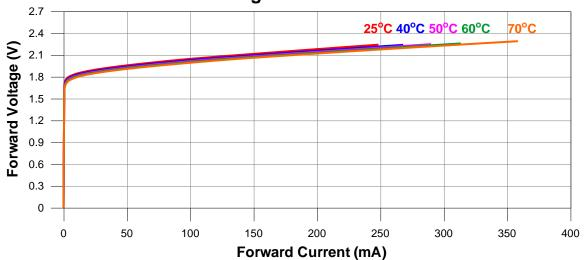
This device is still under product development.

■ Typical characteristic curves

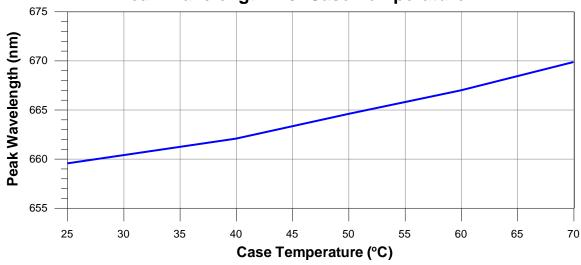
Optical Output Power v.s. Forward Current



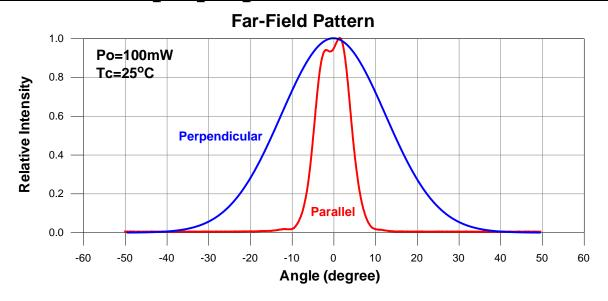
Forward Voltage v.s. Forward Current

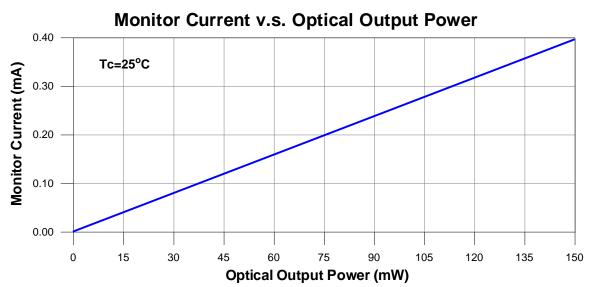


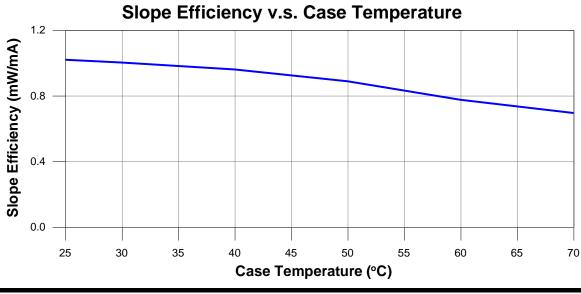
Peak Wavelength v.s. Case Temperature



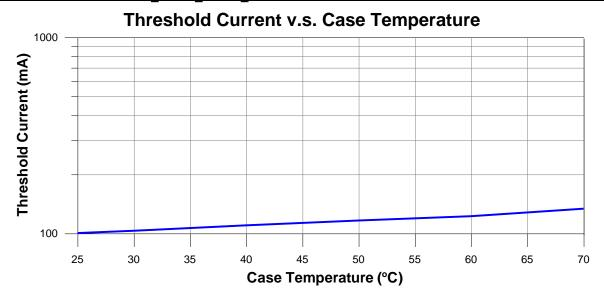












Precautions

QUALITY ASSURANCE

After any processing of laser chip or laser diode TO-CAN (LD) by the customer, the performance, yield and reliability of the product, in which the chip or LD is applied, are subject to change due to customer's handling, assembly, testing, and processing. Because laser chip and LD are strongly affected by environmental conditions, physical stress, and chemical stresses imposed by customer that are not in Union Optronics Corp. (UOC) control and hence no guarantee on the characteristics and the reliability at all after the shipment. Also, UOC does not have any responsibility for field failures in a customer product. When attaching a heat sink to laser chip or LD, be careful not to apply excessive force to the device in the process.

SAFETY PRECAUTIONS

Although Union Optronics Corp. (UOC) keeps improving quality and reliability of its laser chip and laser diode TO-CAN (LD), semiconductor devices in general can malfunction or fail due to their intrinsic characteristics. Hence, it is required that the customer's products are designed with full regard to safety by incorporating the redundancy, fire prevention, error prevention so that any problems or error with UOC laser chip or LD does not cause any accidents resulting in injury, death, fire, property damage, economic damage, or environmental damage. In case customer wants to use UOC laser chip or LD in the systems requiring high safety, customer is requested to confirm safety of entire systems with customer's own testing.

SPECIFICATIONS ARE SUBJECT TO CHANGE WITHOUT NOTICE.

The information provided by Union Optronics Corp. (UOC), including but not limited to technical specifications, recommendations, and application notes relating to laser chip or laser diode TO-CAN (LD) is believed to be reliable and accurate and is subject to change without notice. UOC reserves the right to change its assembly, test, design, form, specification, control, or function without notice.

